



The Equipment Used in the SF₆ Technique to Estimate Methane Emissions Has No Major Effect on Dairy Cow Behavior

Fabiellen Cristina Pereira^{1,2}, Dayane Lemos Teixeira^{2,3,4}, Laura Ann Boyle⁵, Luiz Carlos Pinheiro Machado Filho¹, Shaun Richard Owen Williams⁶ and Daniel Enriquez-Hidalgo^{2,7,8*}

¹ Laboratorio de Etología Aplicada, Universidade Federal de Santa Catarina, Florianópolis, Brazil, ² Facultad de Agronomía e Ingeniería Forestal, Pontificia Universidad Católica, Santiago, Chile, ³ Instituto de Ciencias Agroalimentarias, Animales y Ambientales (ICA3), Universidad de O'Higgins, San Fernando, Chile, ⁴ Animal Welfare Program, IRTA, Veïnat de Síes, Girona, Spain, ⁵ Teagasc, Animal and Grassland Research and Innovation Centre, Moorepark, Fermoy, Ireland, ⁶ Agriculture Victoria Research, Ellinbank, VIC, Australia, ⁷ Bristol Veterinary School, University of Bristol, Langford Campus, Langford, United Kingdom, ⁸ Sustainable Agriculture Sciences Department, Rothamsted Research, Okehampton, United Kingdom

OPEN ACCESS

Edited by:

Marcia Endres, University of Minnesota Twin Cities, United States

Reviewed by:

Andrew David Fisher, The University of Melbourne, Australia David B. Morton, University of Birmingham, United Kingdom

*Correspondence:

Daniel Enriquez-Hidalgo daniel.enriquez@bristol.ac.uk

Specialty section:

This article was submitted to Animal Behavior and Welfare, a section of the journal Frontiers in Veterinary Science

Received: 23 October 2020 Accepted: 31 December 2020 Published: 29 January 2021

Citation:

Pereira FC, Teixeira DL, Boyle LA,
Pinheiro Machado Filho LC,
Williams SRO and Enriquez-Hidalgo D
(2021) The Equipment Used in the
SF₆ Technique to Estimate Methane
Emissions Has No Major Effect on
Dairy Cow Behavior.
Front. Vet. Sci. 7:620810.

The natural behavior of animals can be disrupted by the techniques and materials of research methodologies. This study aimed to evaluate the effect of the equipment used in the SF₆ tracer technique to estimate enteric methane emissions on the behavior of lactating dairy cows. The cows (n = 24) were allocated to one of two diets: CONTROL and experimental diet (MIX). Behavior was assessed through video recordings between milking times during four phases: 3 days before fitting the cows with the SF₆ equipment (PRE), first 2 days after the cows were fitted with the SF₆ equipment (ADAP), 3 days during methane emission measurements (MEAS), and 2 days after the SF₆ equipment removal (POST). The behaviors recorded included eating, ruminating or idling, resting, and others. Affiliative or agonistic and discomfort behaviors (scratching or pushing the equipment) were also recorded. Lying time was recorded over 14 days using dataloggers fitted to the cows' leg. Milk production and feed intake were recorded daily. MIX cows ruminated more than CONTROL cows (P = 0.05). The cows ruminated more at MEAS than in any other phase (P < 0.01). Time spent idling gradually decreased from PRE to MEAS for MIX cows (P < 0.01). The cows were lying down longer in MEAS than in ADAP and POST (P < 0.01). The time spent lying with the head down was shorter during PRE and ADAP than during POST (P < 0.05). No difference was observed in the occurrence of discomfort or agonistic behaviors (P > 0.05). Affiliative behaviors occurred more often in ADAP than in MEAS (P < 0.05). There was no difference between phases in daily lying time, number of lying bouts per day, or mean bout duration (P > 0.05). Milk production was not influenced by the SF_6 equipment (P > 0.05). Dry matter intake was higher for CONTROL cows (P < 0.01), and it decreased from PRE to MEAS (P < 0.01). However, milk yield did not differ between cows wearing the SF₆ equipment and those without it (P > 0.05). We conclude that the SF₆ equipment had a minimal effect on dairy cow behavior.

Keywords: cattle, enteric methane, milk production, lying duration, ruminating, habituation

1

INTRODUCTION

A requirement of research is the control of variables that are not under investigation. In animal research, this implies that experimental animals should be able to behave normally (1). Changes in animal behavior are the first visible reaction to a particular stimulus in an animal's environment (2), and changes in the animal's behavior provide information about its physiological and psychological state (3). Behavioral changes do not always occur in an adaptive and beneficial way (2). In some cases, they may indicate health problems, emotional disturbance, and stress (4) and may influence animal productivity (5).

For dairy cows, the disruption of natural behavior related to environmental and social conditions in which they are maintained is well documented. Ingestive behaviors, for instance, can be affected either by changes in the social environment (6) or in feed availability and its characteristics (7), both of which can influence feed intake and rumination duration. Similarly, changes in lying behavior can indicate cow discomfort and welfare issues (8), with consequent adverse effects on milk production (9).

Natural behaviors can also be disrupted by the techniques and materials of research methodologies (10). An example of this is the technique used for measuring brain activity to describe stages of sleep in cows (11, 12). Besides the equipment used, such methods usually require management routines during the measurements, which can modify their behavioral patterns and the behaviors being measured by the technique as well (13). However, there is a shortage of information regarding the effect of such specific practices on dairy cow behavior. Many researchers validate equipment used to measure cow behavior through comparison of the results by direct visual observations vs. the simultaneous measurements made by the equipment (14, 15) rather than testing the effects of its use per se. Alternatively, previous studies compared the data provided by different types of equipment without comparing the behavior of the cows when they are using particular equipment to when they are not (13, 16).

Dairy cows are usually able to change their behavior to adapt to new routines or conditions (17) without detrimental effects on their health, welfare, or productivity. For this purpose, a period of habituation or adaptation is required before beginning an experiment. Where cows are unable to adapt to the research conditions, even after this period, the research outcome may be compromised, leading to biased or irrelevant results.

Misleading results can become a problem when data are used to produce national reports, such as greenhouse gas inventories. Studies that are used to produce this kind of report must be consistent and offer reliable and accurate data based upon realistic and reliable real-life statistics (18, 19). Several methods can be used to estimate the gases emitted from cattle; these are based on a variety of equipment, laboratory techniques, tracers, sensors, and mathematical models (20).

The respiration chamber method is the standard method used to measure the emission of enteric methane (CH₄) from ruminants (20). However, the need to keep the cows enclosed to collect the data (21) is criticized for restricting natural behavior patterns (grazing, walking, interaction with other animals, etc.),

thus potentially generating erroneous data with a high coefficient of variation (22). One reason that the sulfur hexafluoride (SF₆) tracer method was developed was to enable the estimation of CH₄ emissions from individual ruminants in their natural environment (23). The SF₆ method was validated to estimate CH₄ emissions, and adaptations of the technique were made to make the equipment more comfortable for the cows (24). However, to our knowledge, there is no information regarding the effect of such equipment on the behavior of dairy cows. As the SF₆ technique involves fitting the cows with a saddle and a halter for a short period of time (i.e., 1 week), it has potential to alter their behavior. We hypothesized that cows would show an ephemeral resistance to the equipment, manifested by changes in behavior that could potentially influence their performance and ultimately affect CH4 emission measurement. The frequent and close contact with the animals required by this technique might also be a problem if they are not used to the presence of humans or handling (20). A short period of habituation might not be enough to habituate cows to the equipment and daily handling. Therefore, the objective of this study was to evaluate the effect of using the SF₆ technique to estimate CH₄ emissions on dairy cow behavior over a short-term period.

MATERIALS AND METHODS

The experiment was conducted at the experimental station of the Pontificia Universidad Católica de Chile, located 25 km south of Santiago of Chile, in Pirque, 33°40′ south and 70°36′ west, from August to October 2018. The study was approved by the Scientific Ethics Committee for Animals and Environmental Care of the Pontificia Universidad Católica de Chile (protocol number 160511004).

Animals and Experimental Description

Twenty-four lactating dairy cows from a herd of 220 cows split into two groups according to their number of days in lactation (days in milk, DIM) (0-200 or >200 DIM) were selected and assigned to one of 12 blocks according to genotype (Holstein-Friesian and Montbeliard), lactation number (1.6, SD 0.76), DIM (222d, SD 84.7), and pre-experimental milk yield (37.8 kg/day, SD 4.27). The cows within blocks were randomly allocated to one of two groups to evaluate the effect of two experimental diets on CH₄ emissions [described in (25)]. Briefly, both groups were separated from the main herd for 10 weeks and randomly allocated in individual pens $(6.0 \times 3.5 \,\mathrm{m})$ separated by wooden slat fences, which allowed interaction with neighboring cows. The pens were cleaned twice a day, and the sawdust bedding material was changed daily. Each base group received one of two different iso-energetic and iso-proteic experimental diets offered as total mixed rations that differed in the type of base forage used over a 10-week period: a CONTROL diet similar to the diet usually offered to the cows where the forage fraction was made of corn silage (Zea mays L.) and alfalfa (Medicago sativa L.) hay and an experimental diet (MIX) where a fresh annual ryegrass (Lolium multiflorum L.) and berseem clover (Trifolium alexandrinum L.) mixed herbage was used to partially replace the corn silage and alfalfa hay forage fraction of the CONTROL diet.

TABLE 1 | Configuration [% of dry matter (DM) basis] of the control (CONTROL) and experimental (MIX) diets offered to the cows during the experiment [adapted from (25)].

(% of DM)	CONTROL	MIX	
Ground corn	16.7	20.2	
Wheat bran	14.4	18.2	
Canola	23	11.2	
Maize Silage	34.2	25.2	
Alfalfa hay	8.4	-	
Ryegrass and berseem clover	-	25.2	

The composition of the diets are shown in **Table 1**. The cows had *ad libitum* access to their diets (regulated to 5% refusals) and to an individual water trough. The amount of feed offered to each cow and their individual residuals were weighed daily to estimate the average dry matter intake (DMI). The cows were milked three times per day at 8:00, 15:00, and 21:00 h, and the diet was offered twice a day, after the morning and the afternoon milking, respectively. The effect of the diets on productive variables and individual CH₄ emissions are available in Enriquez-Hidalgo et al. (25).

The Sulfur Hexafluoride Methane Emission Equipment

The individual CH₄ emissions were estimated after the cows have been in individual pens for 6 weeks. Due to equipment availability, the emission measurements were undertaken on 2 weeks split over two groups of cows. The emissions of the first 12 cows (from six blocks: six cows from each diet treatment) were estimated on week 7 and of the second group of 12 cows (from the other six blocks: six cows from each diet treatment) on week 9 of the experiment. We used the modified SF₆ technique (24) to estimate CH₄ emissions. Briefly, the equipment consisted of a leather head halter, with the sampling point above the nostrils (Figure 1). Two sample collection PVC canisters were mounted on a padded, flexible saddle that was fitted to the cow with a foam-padded girth-strap and a plastic strap placed around the cow's hindquarters. A complete set of equipment weighed approximately 3.3 \pm 0.05 (SD) kg. At the specific weeks, the animals were fitted with the SF₆ equipment, and the equipment remained on the cows for seven consecutive days. Every day, after the morning milking, the cows had the PVC gas-sampling canisters replaced, and all checks of the function of equipment and necessary adjustments were undertaken as required by the technique (24). The time that the cows spent outside their pens due to milking, equipment adjustment, and changing of the canisters was recorded on a daily basis during the experiment.

Measurements

Behavioral Evaluations

The experiment evaluated cow behavioral changes before and after their exposure to a new condition following a similar layout as that of Enriquez-Hidalgo et al. (26). The evaluations were carried out at four different phases:



FIGURE 1 Cow equipped with the sulfur hexafluoride (SF₆) equipment to measure enteric methane (CH₄) emissions. From left to right: the saddle with PVC canisters; leader head halter, with the sampling point; and the entire equipment.

- 1) three consecutive days before the cows were fitted with the SF₆ equipment (PRE),
- 2) first 2 days while the cows were fitted with the SF₆ equipment, in which, firstly, the saddle was put on and adjusted and, secondly, the halter and canisters were added (ADAP),
- 3) three consecutive days during the CH₄ measurements (MEAS), and
- 4) two consecutive days after the SF₆ equipment was removed (POST).

The cow behavior between milking sessions (10:00-14:00 and 16:00-20:00) was video-recorded (H.264 network digital video recorder; SECO-LARM; Enforcer DR-1, Irvine, CA, USA). We employed instantaneous scan sampling at 10-min intervals to measure cow behavior, yielding 480 observations per cow. The following behaviors were recorded: ingestive behavior (eating, ruminating, or idling), resting behavior (lying with the head up or lying with the head down), and others (grooming and any other behavior different from the behaviors described above). At each specific minute, the person watching the videos record the instantaneous behavior being performed by each cow based on the detailed descriptions of each behavior presented in Table 2. Then, during the last 60-s period of every 10 min of observation, all occurrences of discomfort behaviors (scratching, pushing, or licking the equipment—halter or saddle) and social interactions (affiliative or antagonistic) were counted and recorded (27). The same person watched all the videos and recorded all the behaviors to avoid different interpretations.

Daily Lying Behavior as Recorded by Dataloggers

Lying behavior, number, and duration of lying bouts per day were recorded over 14 consecutive days, coinciding with the days of behavior observations. Dataloggers (HOBO dataloggers Pendant G Acceleration—Onset Computer Corporation) were fitted below the hock on the outside of the right hind leg or on the inside of the left hind leg of each cow and secured using a VetwrapTM bandage as per O'Driscoll et al. (28). They were set to record whether the cow was standing or lying at 5-min intervals and also the number and duration of lying bouts per day

TABLE 2 | List and description of the evaluated behaviors.

Behavior		Description
Ingestive	Eating	Picking or consuming food, with the head close to the ground in the feeder
	Ruminating	Chewing regurgitated boluses of feed
	Idling	Standing, no ruminating
Resting	Head up	Lying in a rest position with the head lifted
	Head down	Lying in a rest position with the head on the soil
Other	Grooming	Licking itself
Discomfort	Scratching	Scratching the equipment against the wooden fence
	Pushing	Pushing the equipment with the head
	Licking	Licking the equipment or the body area around it
Social interactions	Affiliative	Licking the neighbor cow
	Agonistics	Head butting, pushing, threatening, and/or fighting with the neighbor cow

using HOBOware Lite (Onset Computer Corporation, Bourne, Massachusetts, USA).

Dry Matter Intake and Milk Yield

Individual DMI and milk yield were measured daily throughout the experimental period, but not during the ADAP phase; therefore, data were combined and evaluated in two different ways: (1) during PRE, MEAS, and POST phases following the same methodology as the behavioral observations and (2) comparing the data from the cows wearing the equipment with those that were not wearing it during the CH₄ measurements (MEAS).

Statistical Analysis

All behavioral data were summarized as one value per cow per day, while milk yield and DMI were summarized as one value per cow per phase or stage. All analyses were undertaken using generalized linear mixed models (Proc Glimmix) in SAS (SAS Institute Inc., Cary, North Carolina, USA). Normality and homogeneity of variances were checked by analysis of the residuals, and the distribution (normal, gamma, and Poisson) was defined according to its visual evaluation. Least square differences were evaluated using the Tukey test adjustments for multiple comparisons, considering significant differences at P < 0.05. The model considered the phases, the diets, and the phase \times diet as fixed effects and cow within block as random effect. The phase × diet effects were removed from the models if they did not tend (P > 0.1) to influence the variable response. The day nested within phase was used as repeated measurement, and the cow was used as experimental unit. Milk yield and DMI were analyzed using two different approaches: (1) submitted to a similar model as for the behavioral data but the stage was used instead of the phase and (2) a model considering whether the cows were fitted or not with the SF₆ equipment and the diet effects [the interaction between these variables was initially tested and then removed from the final model as it did not tend (P > 0.1) to

TABLE 3 Cow behavior in each of four phases of fitting with sulfur hexafluoride (SF₆) equipment.

Behavior	PRE	ADAP	MEAS	POST	SEM	P-value
Time proportion (%)					
Eating	35.5	36.1	35.8	36.9	1.74	0.94
Ruminating	17.9 ^b	20.9 ^{bc}	25.2ª	21.4°	1.12	< 0.001
Idling	38.2ª	32.9 ^b	31.0 ^b	33.7 ^b	2.27	< 0.01
Resting head up	42.6 ^b	40.7 ^b	47.0 ^a	39.4 ^b	2.27	< 0.01
Resting head down	5.6 ^b	5.1 ^b	6.1 ^{ab}	8.8ª	0.75	0.01
Other	5.7	6.5	5.7	6.7	0.42	0.17
Activity frequency (No./h)					
Halter interactions	-	0.04	0.19	-	0.05	0.06
Saddle interactions	-	0.12	0.10	-	0.05	0.93
Grooming	0.81	0.72	0.74	0.88	0.13	0.87
Agonistic	0.31	0.51	0.40	0.61	0.15	0.77
Affiliative	1.28 ^{ab}	1.65 ^a	0.84 ^b	0.88 ^{ab}	0.3	0.02

 $^{^{}a-c}$ Means within a row with different superscripts differ (P < 0.05).

PRE, Before cows had the equipment on; ADAP, initial period of fitting; MEAS, During the enteric methane measurements; POST, after the SF₆ equipment was removed.

influence the variable response]. The results are presented as least square mean \pm standard error of the mean (SEM). Individual datalogger data that were <20 and >70% of the daily time lying were considered as equipment errors and were not included in the analysis (overall, three cow days of data were excluded from the analysis).

RESULTS

On average, during PRE and POST phases, the cows remained in each milking time at around 1.7 (0.64) and 2.6 (0.40) h while in ADAP phase due to required adjustments and 1.8 (0.57) h when in MEAS phase due to daily changing of the canisters and any equipment that required adjustments.

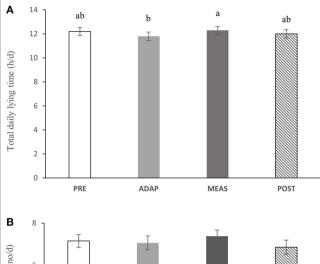
The diet and the phase \times diet interaction did not (P > 0.1) influence most of the analyzed variables; therefore, these effects were removed from the models, and there are no further comments regarding these effects unless otherwise noted.

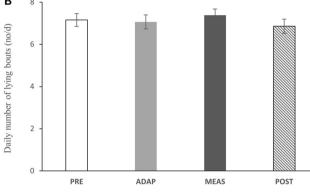
Behavioral Evaluations

Table 3 shows the duration and frequency of behaviors in each phase. We observed no difference in percentage of the day engaged in eating behavior. The greatest percentage of the day spent ruminating was observed in MEAS (P < 0.02) and the lowest in PRE (P < 0.05). The cows that received the MIX diet tended to ruminate more than the cows that received the CONTROL diet (22.8 vs. 19.9; SEM, 1.06%; P = 0.051).

The percentage of the day that the cows spent idling decreased (P < 0.01) when the cows were fitted with the SF₆ equipment during ADAP phase, which was maintained until POST phase. However, there was an interaction between phase and diet (P = 0.05). The cows that received the MIX diet gradually reduced the time spent idling from PRE to MEAS phase (PRE: 37.5, ADAP:

SEM. standard error of the mean: No., number.





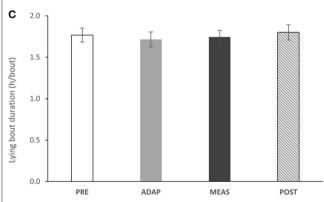


FIGURE 2 | Effect on behavior of cows wearing sulfur hexafluoride (SF₆) equipment to measure enteric methane (CH₄) emissions in each of four phases [PRE, Before cows had the equipment on; ADAP, initial period of fitting; MEAS, During the enteric methane (CH₄) measurements; POST, after the SF₆ equipment was removed] on **(A)** total daily lying time (h/d), **(B)** daily number of lying bouts (no/d) and **(C)** lying bout duration (h/bout).

29.1, MEAS: 27.3; SEM, 3.15%; P = 0.01). We did not observe any difference between phases for the cows that received the CONTROL diet (33.2 \pm 2.85%; P = 0.55).

The percentage of the day that the cows were resting with their head up was greatest (P = 0.02) during the MEAS phase. Meanwhile, the cows were lying with their head down more (P < 0.05) after the use of the equipment (POST) than in PRE and ADAP, but it was similar to MEAS.

TABLE 4 | Milk yield and dry matter intake of dairy cows in three phases of fitting with sulfur hexafluoride (SF₆) equipment.

	PRE	MEAS	POST	SEM	P-value
Milk yield (kg/day)	32.2	32.2	31.0	1.28	0.44
Dry matter intake (kg dry matter/d)	29.2ª	23.0 ^b	26.0 ^{ab}	1.74	< 0.01

 $^{^{}a-b}$ Means within a row with different superscript letters differ (P < 0.05).

SEM, standard error of the mean; PRE, before the cows had the equipment on; MEAS, during the enteric methane measurements; POST, after the SF₆ equipment was removed.

TABLE 5 | Milk yield and dry matter intake of dairy cows fitted or not with sulfur hexafluoride (SF $_6$) equipment.

	Cows fitted with SF ₆ equipment	Cows not fitted with SF ₆ equipment	SEM	P-value
Milk yield (kg/day) 32.2 Dry matter intake (kg dry 23.1 matter/day)		32.1	1.23	0.96
		22.0	1.69	0.56

SEM, standard error of the mean.

We observed no difference in the percentage of the day engaged in "other" behaviors or interaction with the equipment (halter or saddle) between the different phases.

There was no difference in agonistic interactions between phases, yet affiliative behaviors slightly increased at ADAP and decreased during MEAS (P < 0.05 for both).

Daily Lying Behavior as Recorded by Dataloggers

Total lying time tended (P=0.06) to change during phases, with the cows spending 4.1% (P=0.05) less time lying while in the ADAP phase than in the MEAS phase (**Figure 2A**), but no other differences were detected. We noted no difference in the number of lying bouts per day (7.1 ± 0.31 times/day, P=0.74; **Figure 2B**) or in mean bout duration (5.2 ± 0.08 h/day, P=0.22; **Figure 2C**).

Dry Matter Intake and Milk Yield

The cows eating the CONTROL diet had greater DMI than MIX cows (24.1 vs. 21.1; SEM, 1.60 kg/day; P=0.004). DMI decreased from PRE to MEAS phase (P=0.004) and had an intermediate value in POST (**Table 4**). However, the cows fitted or not with the equipment had similar DMI (**Table 5**). The CONTROL cows produced more milk per day than the cows that ate the MIX diet (34.7 vs. 28.9; SEM, 1.20 kg/day; P<0.001), but milk yield was the same throughout the different phases (32.4 \pm 1.28 kg/day, P=0.44; **Table 4**). There was no difference in milk yield between the group of cows wearing the SF6 equipment and those without it (**Table 5**).

DISCUSSION

Fitting the cows with the SF₆ equipment did not change their behavior. The short period of habituation was sufficient to allow

the cows to become accustomed to the equipment before the data collection period commenced.

Lying behavior is a priority behavior for cows and a strong indicator of their comfort and welfare (29). Where changes in cow lying behavior are noted, it can indicate that the animals are stressed (3). In this sense, lying behavior is widely used to analyze the cows' ability to cope with a specific environment or management practices (7). We detected no difference in lying behavior between the phases evaluated, except for a shorter lying time during the ADAP phase compared to the MEAS phase. This could be related to the introduction of the cows to the equipment, followed by their habituation, as reflected in an increase in time spent lying back to PRE levels. Such a change is more subtle than that observed by Enriquez-Hidalgo et al. (26) when evaluating changes in lying behavior during the transfer of dairy cows from pasture to tie-stalls. They reported indicators of discomfort due to the transfer, but this disappeared after some days of adaptation as reflected in fewer but longer lying bouts. We did not note a difference in lying bouts or bout duration though. In both cases, this reluctance is expected since the cows are presented to something unusual from their routine. Nevertheless, as soon as they were familiar with the new condition they were submitted to, they were able to execute their basic activities normally. Contrary to the effect presented here and with the results of Enriquez-Hidalgo et al. (26), Johns et al. (30) reported that cows did not habituate to the use of bells, even though they had previous experience to bells, since lying time and lying bout duration were decreasing even more after some days. These contrary results highlight the fact that cows are able to adapt to something unknown as long as it is not stressful to them. Otherwise, a period of habituation might not make a difference as had occurred with the bells in Johns et al. (30). In our work, it is likely that the minor effect of the SF₆ equipment on the cows' lying behavior was overcome by the cows during the phase of habituation.

The time spent ruminating was affected by the phases and diets, which was in line with expectations given the sensitivity of rumination to food characteristics (31), environmental stressors (15), and unusual handling (30). This can affect feed intake and thereby be associated with welfare issues (15). Johns et al. (30) found that the cows spent less time ruminating and eating when either functional or silent bells were used, indicating stress due to the weight and also the sound of the object. However, in our study, ruminating time increased during the use of the SF₆ equipment (MEAS), and no difference in eating behavior was noted. We did notice a reduction in DMI during the MEAS phase, but when comparing the cows fitted and the cows not fitted with the equipment during the measuring period, feed intake was the same. Therefore, we speculate that the increase in ruminating time might be due to other factors that we did not measure. Management routine such as feeding, milking, and cleaning can also affect ruminating time (13). Overall, the daily activities followed the normal routine for the farm. However, small differences in feeding time or milking duration might have also influenced ruminating time. In addition, the fact that the behaviors were not assessed during nighttime, when ruminating occurs more frequently, may have influenced our results. Another possible explanation could be

due to the longer time that the cows spent resting with their head up during the MEAS phase since there is a positive relationship between ruminating and lying behavior, and the cows show a preference for ruminating while lying down (32). The cows that received the MIX diet tended to spend more time ruminating than the cows that received the CONTROL diet. We can associate this with the inclusion of fresh forage. The fresh forage was expected to increase the fiber content and the particle size of the diet, thus increasing the resistance to chewing and the rumination time (31). Moreover, there was a 75% increase in the herbage mass of the mixed herbage and a more advanced maturity stage for the ryegrass in the swards during the methane emission measurement week of the second group (25), but no apparent increase in the MIX diet fiber concentration was noted. The use of the SF₆ equipment had no negative effect on ruminating behavior. Indeed given the fact that ruminating activity is an important indicator of cow welfare (33), the increase in this behavior shows us that the cows were comfortable.

All the cows gradually decreased their time spent idling from ADAP phase to POST phase, but this reduction was more accentuated for cows eating the MIX diet. The time spent idling is normally the inverse of the time dedicated for eating or ruminating (34). In this way, once ruminating time increased on the ADAP and MEAS phases, we can expect to see a reduction in idling. The feed composition can also influence the time spent idling (34), which, therefore, explains the difference in this behavior between the two diets.

The cows mostly rested with their heads up. The position of the head during resting behavior is associated with different states of vigilance in cows (12). Resting with the head on the ground, associated with rapid eye movement, indicates a deep stage of sleep (35). According to Ruckebusch (11), this state of sleep totals about 45 min of the cow's day, while about 3 h per day is the total of the non-rapid eye movement, a position in which the head is lifted from the ground and supported by the neck (12). Both states of sleep are higher during nighttime (16). Although we did not evaluate the behaviors during the night, our observations are in accordance with those of Ruckebusch (11) regarding the proportion of time with the head in both up and down positions. Rapid eye movement sleep is a priority to cows and can be reduced in stressful situations (35). The time that the cows spent resting with their heads down was higher during the MEAS and POST phases; therefore, it seems that the cows were comfortable enough to rest even when wearing the equipment. Changes in the cows' environment and handling can cause disturbances in the distribution of the different stages of sleep (12). This could mean that the stress of handling influenced resting rather than it being associated with equipment use. These results, combined with the lack of effect of the interaction between the cows and the equipment (halter or saddle) during the phases, indicate that the cows were comfortable while fitted with the SF₆ equipment.

Social interactions did not differ between stages. Only affiliative interactions, noticed mainly as mutual grooming on the upper part of their bodies, changed according to the phases, increasing during the ADAP phase and decreasing during MEAS. In spite of being poorly understood and neglected because of its

difficulty of measure and definition, social support is linked to the ability of animals to cope with stressful or challenging situations (36). Taking into account that the equipment was something new for the cows, we can consider it as a challenging factor to them during the ADAP phase, so it may have stimulated the cows to come closer to their neighbors. Ishiwata et al. (37) noticed the preference of cattle to group together with other familiar heifers in order to mitigate handling stress. Laister et al. (38) concluded that social grooming has a calming effect in cows, having observed reductions in the heart rate of cows while receiving licking as a sign of social grooming. The SF₆ equipment may not have been a stressor to the cows but simply something unusual from their normal environment. As soon as the cows were familiar with it, their degree of fearfulness decreased (39).

Stress may negatively influence cow performance (5, 40). In this study, there was no difference in milk yield between the phases and no effect of treatment during MEAS phase. Dry matter intake decreased from PRE to MEAS phase; nevertheless, it was the same for all cows. Therefore, another factor influenced all the cows to reduce their DMI rather than the use of the equipment, which allows us to assume that wearing the equipment has no physiological effect as to impact production indicators. Both milk yield and DMI though were reduced in cows that were offered the MIX diet, which might be related to differences in nutritional composition between diets.

Despite that, our results suggest that the SF_6 equipment has no major influence on the behavior of dairy cows. Our study was undertaken with the cows allocated in individual pens. Thus, it is possible that cows in free-range conditions may respond differently to the use of the SF_6 equipment, and this aspect warrants further investigation.

CONCLUSION

We conclude that the SF_6 equipment has no major influence on the behavior of dairy cows. We observed only minor changes associated with the introduction of the cows to the equipment. Hence, the SF_6 technique can be used with confidence since it should not interfere with cow behavior in a way that would affect productivity and, thus, methane emission outcomes.

REFERENCES

- Poole T. Happy animals make good science. Lab Anim. (1997) 31:116–24. doi: 10.1258/002367797780600198
- 2. Wong B, Candolin U. Behavioral responses to changing environments. *Behav Ecol.* (2015) 26:665–73. doi: 10.1093/beheco/aru183
- O'Driscoll K, Lewis E, Kennedy E. Effect of feed allowance at pasture on the lying behaviour of dairy cows. Appl Anim Behav Sci. (2019) 213:40–6. doi: 10.1016/j.applanim.2019.02.002
- Fraser D. Understanding animal welfare. Acta Vet Scand. (2008) 50:S1. doi: 10.1186/1751-0147-50-S1-S1
- Broucek J, Uhrincat M, Mihina S, Soch M, Mrekajova A, Hanus A. Dairy cows produce less milk and modify their behaviour during the transition between tie-stall to free-stall. *Animals*. (2017) 7:16. doi: 10.3390/ani7030016
- Costa JHC, von Keyserlingk MAG, Weary DM. Invited review: effects of group housing of dairy calves on behavior, cognition, performance, and health. J Dairy Sci. (2016) 99:2453–67. doi: 10.3168/jds.2015-10144

DATA AVAILABILITY STATEMENT

The original contributions presented in the study are included in the article/supplementary materials, further inquiries can be directed to the corresponding author/s.

ETHICS STATEMENT

The animal study was reviewed and approved by Scientific Ethics Committee for Animals and Environmental Care of the Pontificia Universidad Católica de Chile (protocol number 160511004).

AUTHOR CONTRIBUTIONS

DE-H, DT, and FP contributed to the concept of this work and designed the study. DE-H and DT performed the statistical analysis. FP and DE-H performed the experiment and wrote the manuscript. DT, LP, LB, and SW contributed to the manuscript. All authors helped with data interpretation and approved the final version of the manuscript.

FUNDING

This study was funded by the National Commission for Scientific and Technological Research, CONICYT, Chile, through the Program FONDECYT, Grant Number 11160697, and the Program Support of International Networks for Researchers in Initial Stage 2017, Grant Number REDI170086. The authors thank the research funding agency Coordenação de Aperfeiçoamento de Pessoal de Nível Superior from Brazil (CAPES) for the post-graduate scholarships granted to FP. D-EH was sponsored by Rothamsted Research's Institute Strategic Programme supported by the Biotechnology and Biological Sciences Research Council (BBS/E/C/000I0320).

ACKNOWLEDGMENTS

The authors acknowledge the assistance of Ana Beatriz Torres, Macarena Fernandez, Patrícia Carrasco, and the Experimental Station of the Pontificia Universidad Católica de Chile farm staff. Thanks to Dr. M. J. Hötzel (Laboratório de Etología Aplicada e Bem-estar Animal, Universidade Federal de Santa Catarina, Brazil) for internally reviewing this paper.

- Schütz KE, Cox NR, Macdonald KA, Roche JR, Verkerk GA, Rogers AR, et al. Behavioral and physiological effects of a short-term feed restriction in lactating dairy cattle with different body condition scores at calving. *J Dairy Sci.* (2013) 96:4465–76. doi: 10.3168/jds.20 12-6507
- Borchers MR, Chang YM, Proudfoot KL, Wadsworth BA, Stone AE, Bewley JM. Machine-learning-based calving prediction from activity, lying, and ruminating behaviors in dairy cattle. *J Dairy Sci.* (2017) 100:5664–74. doi: 10.3168/jds.2016-11526
- Elischer MF, Arceo ME, Karcher EL, Siegford JM. Validating the accuracy of activity and rumination monitor data from dairy cows housed in a pasture-based automatic milking system. *J Dairy Sci.* (2013) 96:6412–22. doi: 10.3168/jds.2013-6790
- Balcombe JP, Barnard ND, Sandusky C. Laboratory routines cause animal stress. J Am Assoc Lab Anim Sci. (2004) 43:42–51.
- Ruckebusch Y. The relevance of drowsiness in the circadian cycle of farm animals. Anim Behav. (1972) 20:637–43. doi: 10.1016/S0003-3472(72)80136-2

12. Ternman E, Hänninen L, Pastell M, Agenäs S, Nielsen PP. Sleep in dairy cows recorded with a non-invasive EEG technique. *Appl Anim Behav Sci.* (2012) 140:25–32. doi: 10.1016/j.applanim.2012.05.005

- Ternman E, Pastell M, Hänninen L, Agenäs S, Nielsen PP. First-night effect on sleep time in dairy cows. PLoS ONE. (2018) 13:e0195593. doi: 10.1371/journal.pone.0195593
- Goldhawk C, Schwartzkopf-Genswein K, Beauchemin KA. Technical note: validation of rumination collars for beef cattle1. *J Anim Sci.* (2013) 91:2858–62. doi: 10.2527/jas.2012-5908
- Ambriz-Vilchis V, Jessop NS, Fawcett RH, Shaw DJ, Macrae AI. Comparison of rumination activity measured using rumination collars against direct visual observations and analysis of video recordings of dairy cows in commercial farm environments. J Dairy Sci. (2015) 98:1750–8. doi: 10.3168/jds.2014-8565
- Ternman E, Nilsson E, Nielsen PP, Pastell M, Hänninen L, Agenäs S. Rapid eye movement sleep time in dairy cows changes during the lactation cycle. J Dairy Sci. (2019) 102:5458–65. doi: 10.3168/jds.2018-15950
- Jago J, Kerrisk K. Training methods for introducing cows to a pasturebased automatic milking system. Appl Anim Behav Sci. (2011) 131:79–85. doi: 10.1016/j.applanim.2011.02.002
- Eggleston S, Buendia L, Miwa K, Ngara T, Tanabe K. 2006 IPCC Guidelines for National Greenhouse Gas Inventories. Hayama: Institute for Global Environmental Strategies (2006).
- Buendia E, Tanabe K, Kranjc A, Baasansuren J, Fukuda M, Ngarize S, et al. Refinement to the 2006 IPCC Guidelines for National Greenhouse Gas Inventories. Geneva: IPCC (2019).
- Hill J, McSweeney C, Wright ADG, Bishop-Hurley G, Kalantar-zadeh K. Measuring methane production from ruminants. *Trends Biotechnol.* (2016) 34:26–35. doi: 10.1016/j.tibtech.2015.10.004
- Pinares-Patiño CS, Lassey KR, Martin RJ, Molano G, Fernandez M, MacLean S, et al. Assessment of the sulphur hexafluoride (SF₆) tracer technique using respiration chambers for estimation of methane emissions from sheep. *Anim Feed Sci Technol.* (2011) 166–167:201–9. doi: 10.1016/j.anifeedsci.2011.04.067
- Storm IMLD, Hellwing ALF, Nielsen NI, Madsen J. Methods for measuring and estimating methane emission from ruminants. *Animals*. (2012) 2:160–83. doi: 10.3390/ani2020160
- Johnson K, Huyler M, Westberg H, Lamb B, Zimmerman P. Measurement of methane emissions from ruminant livestock using a sulfur hexafluoride tracer technique. *Environ. Sci. Technol.* (1994) 28:359–62. doi: 10.1021/es000 51a025
- 24. Deighton MH, Williams SRO, Moate PJ, Gere JI, Martin C, Martin RJ, et al. "Sampling systems," In Berndt A, Boland T, Deighton MH, Gere JI, Grainger C, Hegarty RS, et al., editors. Guidelines for Use of Sulphur Hexafluoride (SF6) Tracer Technique to Measure Enteric Methane Emissions From Ruminants. New Zealand: Agricultural Greenhouse Gas Research Centre (2014). p. 49–73.
- Enriquez-Hidalgo D, Teixeira DL, Pinheiro Machado Filho LC, Hennessy D, Toro-Mujica P, Williams SRO, et al. Incorporating a fresh mixed annual ryegrass and berseem clover forage into the winter diet of dairy cows resulted in reduced milk yield, but reduced nitrogen excretion and reduced methane yield. Front Vet Sci. (2020) 7:576944. doi: 10.3389/fvets.2020.576944
- Enriquez-Hidalgo D, Teixeira DL, Lewis E, Buckley F, Boyle L, O'Driscoll K. Behavioural responses of pasture based dairy cows to short term management in tie-stalls. *Appl Anim Behav Sci.* (2018) 198:19–26. doi: 10.1016/j.applanim.2017.09.012

- Hessing MJC, Hagelsø AM, van Beek JAM, Wiepkema RP, Schouten WGP, Krukow R. Individual behavioural characteristics in pigs. Appl Anim Behav Sci. (1993) 37:285–95. doi: 10.1016/0168-1591(93)90118-9
- O'Driscoll K, Boyle L, Hanlon A. A brief note on the validation of a system for recording lying behaviour in dairy cows. Appl Anim Behav Sci. (2008) 111:195–200. doi: 10.1016/j.applanim.2007.05.014
- Tucker CB, Weary DM, von Keyserlingk MAG, Beauchemin KA. Cow comfort in tie-stalls: increased depth of shavings or straw bedding increases lying time. J Dairy Sci. (2009) 92:2684–90. doi: 10.3168/ids.2008-1926
- Johns J, Patt A, Hillmann E. Do bells affect behaviour and heart rate variability in grazing dairy cows? PLoS ONE. (2015) 10:e0131632. doi: 10.1371/journal.pone.0131632
- Beauchemin KA. Invited review: current perspectives on eating and rumination activity in dairy cows. J Dairy Sci. (2018) 101:4762–84. doi: 10.3168/jds.2017-13706
- Schirmann K, Chapinal N, Weary DM, Heuwieser W, von Keyserlingk MAG. Rumination and its relationship to feeding and lying behavior in Holstein dairy cows. J Dairy Sci. (2012) 95:3212–7. doi: 10.3168/jds.2011-4741
- Whay HR, Shearer JK. The Impact of lameness on welfare of the dairy cow. Vet Clin Food Anim Pract. (2017) 33:153–64. doi: 10.1016/j.cvfa.2017.02.008
- de Oliveira RL, de Carvalho GGP, Oliveira RL, Tosto MSL, Santos EM, Ribeiro RDX, et al. Palm kernel cake obtained from biodiesel production in diets for goats: feeding behavior and physiological parameters. *Trop Anim Health Prod.* (2017) 49:1401–7. doi: 10.1007/s11250-017-1340-6
- Ruckebusch Y. Sleep deprivation in cattle. Brain Res. (1974) 78:495–9. doi: 10.1016/0006-8993(74)90932-9
- Rault J-L. Friends with benefits: social support and its relevance for farm animal welfare. Appl Anim Behav Sci. (2012) 136:1–14. doi: 10.1016/j.applanim.2011.10.002
- Ishiwata T, Kilgour RJ, Uetake K, Eguchi Y, Tanaka T. Choice of attractive conditions by beef cattle in a Y-maze just after release from restraint: effect of sheep. *Anim Sci J.* (2006) 77:363–9. doi: 10.1111/j.1740-0929.2006.00360.x
- Laister S, Stockinger B, Regner A-M, Zenger K, Knierim U, Winckler C. Social licking in dairy cattle—Effects on heart rate in performers and receivers. *Appl Anim Behav Sci.* (2011) 130:81–90. doi: 10.1016/j.applanim.2010.12.003
- Welp T, Rushen J, Kramer DL, Festa-Bianchet M, de Passillé AMB. Vigilance as a measure of fear in dairy cattle. Appl Anim Behav Sci. (2004) 87:1–13. doi: 10.1016/j.applanim.2003.12.013
- Rhoads ML, Rhoads RP, VanBaale MJ, Collier RJ, Sanders SR, Weber WJ, et al. Effects of heat stress and plane of nutrition on lactating Holstein cows: I. Production, metabolism, and aspects of circulating somatotropin. *J Dairy Sci.* (2009) 92:1986–97. doi: 10.3168/jds.2008-1641

Conflict of Interest: The authors declare that the research was conducted in the absence of any commercial or financial relationships that could be construed as a potential conflict of interest.

Copyright © 2021 Pereira, Teixeira, Boyle, Pinheiro Machado Filho, Williams and Enriquez-Hidalgo. This is an open-access article distributed under the terms of the Creative Commons Attribution License (CC BY). The use, distribution or reproduction in other forums is permitted, provided the original author(s) and the copyright owner(s) are credited and that the original publication in this journal is cited, in accordance with accepted academic practice. No use, distribution or reproduction is permitted which does not comply with these terms.