



Article

# Earwig Releases Provide Accumulative Biological Control of the Woolly Apple Aphid over the Years

Georgina Alins <sup>1,\*</sup>, Jaume Lordan <sup>1</sup>, Neus Rodríguez-Gasol <sup>1,2</sup>, Judit Arnó <sup>3</sup> and Ainara Peñalver-Cruz <sup>4</sup>

- Fruit Production Program, Institut de Recerca i Tecnologia Agroalimentàries (IRTA), Parc Agrobiotech Lleida, Parc de Gardeny, Fruitcentre Building, 25003 Lleida, Spain; jaume.lordan@irta.cat (J.L.); neus.rodriguez.gasol@slu.se (N.R.-G.)
- $^{2}\quad$  Department of Ecology, Sveriges lantbruksuniversitet (SLU), P.O. Box 7044, 75007 Uppsala, Sweden
- <sup>3</sup> Sustainable Plant Protection Program, Institut de Recerca i Tecnologia Agroalimentàries (IRTA), Ctra de Cabrils km.2, 08348 Cabrils, Spain; judit.arno@irta.cat
- Sustainable Plant Protection Program, Institut de Recerca i Tecnologia Agroalimentàries (IRTA), Av. Alcalde Rovira Roure, 191, 25198 Lleida, Spain; ainara.penalver@irta.cat
- \* Correspondence: georgina.alins@irta.cat

Simple Summary: The woolly apple aphid (Eriosoma lanigerum) is a worldwide pest that causes damage to shoots, branches, trunks, and roots and reduces the capacity of apple trees to sprout and bloom. Even though this pest has a diverse guild of natural enemies, the parasitoid Aphelinus mali and the European earwig (Forficula auricularia) are the ones that have the most potential to regulate this pest. In our study we assessed the impact of earwig releases over time on woolly apple aphid populations. To do this, we released earwigs once per season in consecutive years and we compared woolly apple aphid abundance with respect to a control treatment (without earwig release). Overall, we found that earwig releases reduced the size of the colonies, but this effect was only evident from the second year onwards. These results highlighted the importance of considering time on augmentative biological control strategies.

Abstract: Nature-based solutions, such as biological control, can strongly contribute to reducing the use of plant protection products. In our study, we assessed the effect of augmentative releases of the European earwig (Forficula auricularia) to control the woolly apple aphid (Eriosoma lanigerum), a worldwide pest that causes serious damage to apple trees. The trials were carried out in two organic apple orchards located in Catalonia (NE Spain) from 2017 to 2020. Two treatments were compared: with vs. without earwig release. For the treatment, 30 earwigs per tree were released by means of a corrugated cardboard shelter. These releases were performed once per season and were repeated every year. We periodically assessed the length of the woolly apple aphid colonies, the number of colonies per tree, the percentage of aphids parasitized by Aphelinus mali, and the number of earwigs per shelter. Our results showed that earwig releases reduced the length of the colonies, but this effect was noticeable only for the second year onwards. Moreover, we found that those releases were compatible with A. mali. Overall, we demonstrated the positive impact of earwig releases on the woolly apple aphid control and the importance of considering time on augmentative biological control strategies.

**Keywords:** Forficula auricularia; Eriosoma lanigerum; Aphelinus mali; natural enemies; pest management; nature-based solutions; orchard



Citation: Alins, G.; Lordan, J.; Rodríguez-Gasol, N.; Arnó, J.; Peñalver-Cruz, A. Earwig Releases Provide Accumulative Biological Control of the Woolly Apple Aphid over the Years. *Insects* **2023**, *14*, 890. https://doi.org/10.3390/ insects14110890

Academic Editor: Zhenying Wang

Received: 26 September 2023 Revised: 2 November 2023 Accepted: 15 November 2023 Published: 18 November 2023



Copyright: © 2023 by the authors. Licensee MDPI, Basel, Switzerland. This article is an open access article distributed under the terms and conditions of the Creative Commons Attribution (CC BY) license (https://creativecommons.org/licenses/by/4.0/).

## 1. Introduction

The reduction in the use of pesticides is a social demand that is reflected in policies. For instance, the European Commission released the "European Green Deal" in 2019, which mainly aims "to transform the EU into a fair and prosperous society, with a modern, resource-efficient and competitive economy". As a result, it developed the

Insects 2023, 14, 890 2 of 11

"Farm to Fork Strategy", which urges a reduction in the use of pesticides of around 50% by 2030. To achieve this general goal, useful alternative pest management strategies must be developed, adapted to the local agroecological context, and finally implemented by farmers. In this regard, nature-based solutions such as biological control can strongly contribute to increasing the environmental sustainability of farms [1,2]. However, even though many successful examples of biological control have been reported around the world [3], their practical use is limited [2]. Each of the biological control strategies (classical biological control, augmentative biological control, and conservation biological control) shows different levels of efficacy according to the combination of several factors, such as pest species, crop, guild of natural enemies, and climate among others. Classical biological control consists of an intentional introduction of a foreign natural enemy for permanent establishment and long-term pest control. In augmentative biological control, natural enemies are mass-reared and released on a scheduled basis. Furthermore, this strategy has two modalities (inoculative and inundation biological control) that differ based on the population that controls the pest: in inoculative biological control, it is the progeny that effectuate the control, whereas in inundation biological control, it is the released population. In addition, when a population of natural enemies is inoculated, pest control for several seasons is expected, whereas in inundation biological control, only an immediate effect is expected. Conservation biological control is a set of practices to protect and boost natural enemies' populations to increase pest control. In any case, the main objective of biological control is to reduce pest populations to lessen economic losses rather than to eliminate the pest. Maintaining a non-damaging level of pests can contribute to sustaining a guild of natural enemies to manage pests in the long term; otherwise, natural enemies may abandon the farm in search for food and then, pest get out of control again [4–6].

Unlike pesticides, actions to increase the pest self-regulation capacity of an agroe-cosystem often have slow responses and are not efficient enough [7–9]. Since pests must be managed to minimize current crop losses and to maintain or decrease pest population for the next season, biological control could be a good tool to low down the use of insecticides [10,11].

In this article, we describe the effect of a predator release on the control of an aphid pest population over time. We chose a Mediterranean apple (*Malus domestica* (Borkhausen)) orchard as multiannual agroecosystem model, the woolly apple aphid (*Eriosoma lanigerum* (Hausmann) (Hemiptera: Aphididae)) as the exotic pest, and earwigs (*Forficula auricularia* L. (Dermaptera: Forficulidae)) as a native and generalist predator. Even though this aphid is native to North America, it is present in all apple-growing areas and causes damage to shoots, branches, trunks, and roots. When colonies develop on shoots and branches, the capacity of the apple trees to sprout and bloom is drastically reduced, as it destroys the buds, diminishing the productive potential of the trees [12]. In addition, the woolly apple aphid excretes honeydew and—in case of severe infestation—aesthetically damages the fruits. Therefore, the economic value of the yield is reduced [13].

As most of the aphids, the woolly apple aphid has associated a diverse guild of natural enemies: the parasitoid *Aphelinus mali* (Haldeman) (Hymenoptera: Aphelinidae), which is specific to the woolly apple aphid, and predators such as spiders (Araneae), ladybird beetles (Coleoptera: Coccinellidae), lacewings (Neuroptera: Chrysopidae), hoverflies (Diptera: Syrphidae), and earwigs [14–16]. From these natural enemies, *A. mali* and earwigs are the most cited and the ones that have more potential to regulate this pest [17–21]. Earwigs in particular have been reported as important predators of other pests like pysllids [22], scales [23], flies [24,25], mites [26], and aphids [19,20,27–31]. They are omnivorous insects that, apart from arthropods, also feed on fungi, lichens, and plant material [32,33]. Therefore, earwigs are good candidates to be used in augmentative biological control, since in the absence or low densities of pests, the orchard will always offer alternative food resources. Regardless of the above and to the best of our knowledge, only four papers published in Science Citation Index journals deal with augmentative releases of earwigs for pest control, and they indicate contradictory results. For instance, Carroll et al. [27] reported that earwig

Insects 2023, 14, 890 3 of 11

releases in apple orchards successfully controlled the green apple aphid (*Aphis pomi* De Geer (Hemiptera: Aphididae)), but one year later, the same group of research published opposite results [29]. Furthermore, Dib et al. [34] found that earwig release did not reduce rosy apple aphid (*Dysaphis plantaginea* Passerini (Hemiptera: Aphididae)) populations. Regarding the woolly apple aphid, earwig releases were ineffective in controlling this pest according to Carroll et al. [29] but satisfactory according to Orpet et al. [35]. Moreover, as far as we know, there are not studies that analyse the contribution of augmentative release of earwigs over time, as the reported studies above were conducted for one year.

Given the above, the aim of this study is to assess the impact of augmentative releases of earwigs over time on woolly apple aphid populations. We hypothesise that the release of earwigs before peak abundance will prevent outbreaks. We also explore the effects of those releases on parasitism of the woolly apple aphid colonies.

#### 2. Materials and Methods

# 2.1. Study Site

Trials were carried out in two mature organic apple orchards located in the fruit tree-growing area of Lleida (Catalonia, NE Spain): from 2017 to 2019 in Anglesola (Orchard 1,  $41^{\circ}39'25.1''$  N  $1^{\circ}03'24.1''$  E) and from 2019 to 2020 in El Palau d'Anglesola, (Orchard 2,  $41^{\circ}39'34.0''$  N  $0^{\circ}51'23.9''$  E). Orchard 1 is 0.5 ha, and it was planted in 1998 with "Fuji" grafted onto M9 (4 × 1.3 m spacing). Orchard 2 is 1.5 ha, and it was planted in 2000 also with "Fuji" grafted onto M9 (4 × 1.25 m spacing). Both orchards were sprayed with plant protection products allowed by the EU organic growing regulations: azadirachtin to control the rosy apple aphid (*Dysaphis plantaginea* Passerini (Hemiptera: Aphididae)), granulosis virus to control the codling moth (*Cydia pomonella* L. (Lepidoptera: Tortricidae)), and lime sulphur to control apple scab (*Venturia inaequalis* Cooke). In addition, the tree rows of Orchard 2 were covered with nets (from June to October in 2019 and from May to October in 2020) to protect apples from codling moth.


## 2.2. Treatments

Two treatments were compared (earwig release and control) in a completely randomized design with 10 replicates per field, in which each replicate was formed by one tree. The first treatment consisted of the release of 30 earwigs per tree. The release was performed every year at the beginning of the experiment (6 June 2017, 8 June 2018 and 7 May 2019 in Orchard 1 and 8 May 2019 and 14 May 2020 in Orchard 2) by means of a shelter. The shelter constituted a corrugated cardboard cylinder (9 cm diameter  $\times$  12 cm height) inserted into a PVC tube [36], and it was placed horizontally next to a woolly apple aphid colony that was used for the surveys (Figure 1A). The control treatment did not receive any artificial shelter, and no earwigs were released. The minimum distance between replicates was 8 m to avoid interference between them. According to Moerkens et al. [37], when earwigs of a single-brood population are released, they remain within a radius of 8.7 m, and those from double-brood populations remain within a radius of 2.3 m. In our area, both populations co-exist [36], therefore 8 m is a compromise distance that allows the performance of the trial in each orchard.

Previously to the treatment randomization, the level of woolly apple aphid infestation was visually assessed in all the trees of the orchard according to a categorical scale (0: 0 colonies per tree, 1: 1–25 colonies per tree, 2: 26–100 colonies per tree, 3: >100 colonies per tree). When possible, only trees in Category 2 were used to conduct the experiment. In each of those trees, one shoot per tree infested by the woolly apple aphid was selected to be evaluated.

The treatments were randomized every year, and the trees sampled during the previous year were not used in the following year.

Insects 2023, 14, 890 4 of 11



**Figure 1. (A)**: Detail of the shelter used to release earwigs. **(B)**: Woolly apple aphid colony with some parasitized aphids.

## 2.3. Assessments

At the beginning of the trial (first week, when earwigs were released), the length of the woolly apple aphid colonies present in the selected shoots and the number of woolly apple aphid colonies per tree were assessed (Figure 1B). In addition, the presence of parasitized aphids by *A. mali* was visually estimated according to a categorical scale [21]. The length of the woolly apple aphid colonies and the abundance of parasitized aphids were assessed weekly, whereas the number of woolly apple aphid colonies and the number of earwigs per shelter were recorded fortnightly. The spontaneous populations of earwigs before the releases were not assessed, and the first sampling was performed in the third week of the trial. Once the earwigs were counted, they were immediately released into the same shelter. The difference in sampling frequencies between those natural enemies was set to reduce earwig manipulation.

## 2.4. Statistical Analysis

The length of the woolly apple aphid colonies, the percentage of parasitized colonies, the number of woolly aphid colonies per tree, and the number of earwigs per shelter were analysed per each sampling date and orchard. In addition, to analyse the effect of the treatments on the length of the woolly apple aphid colonies and on the number of colonies per tree along the sampling period, it was calculated the area under the curve of those variables. To do this, it was assumed that the increase or decrease between two consecutive sampling dates was linear. We used Formula (a), and the units of these new variables were expressed as colony length·day and number of colonies per tree·day, respectively.

(a)  $A = \sum_{i=1}^{n} \left( d \times y_i + d \times \frac{|y_i - y_{i+1}|}{2} \right)$ , where A is the area under the curve; i and n are the first and last sampling data, respectively; and d is the number of days between samplings (7 in the case of colony length and 14 in the case of number of colonies per tree).

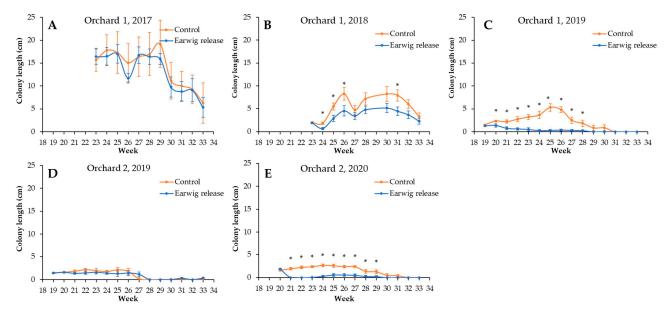
When data did not meet ANOVA assumptions, non-parametric test were used (Welch or Kruskal–Wallis tests). A significance level of  $p \le 0.05$  was considered for all the analyses. Data were analysed using the JMP statistical software package (Version 16.0.0; SAS Institute, Inc., Cary, NC, USA).

## 3. Results

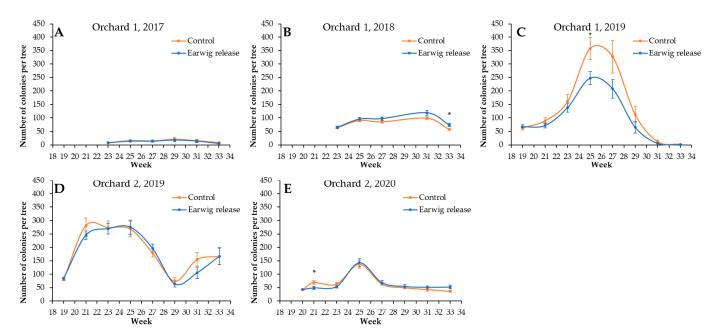
The spontaneous presence of woolly apple aphid differed between years and orchards (Figures 2 and 3). In Orchard 1, the length of the colonies decreased over years, with peaks of  $19.2 \pm 5.1$  cm in 2017,  $8.3 \pm 1.4$  cm in 2018, and  $5.3 \pm 0.8$  in 2019. In contrast, the number of colonies per tree increased over years, with maximums of  $21.2 \pm 5.4$  colonies per tree in 2017,  $99.9 \pm 5.4$  colonies per tree in 2018, and  $357.7 \pm 41.6$  colonies per tree in 2019. In Orchard 2, the length of the colonies was similar between years, with peaks of  $2.0 \pm 0.5$  cm in 2019 and  $2.6 \pm 0.3$  in 2020. Additionally, contrary to what we observed in

Insects **2023**, 14, 890 5 of 11

Orchard 1, the number of colonies per tree decreased over the years, with maximums of  $274.2 \pm 24.7$  colonies per tree in 2019 and of  $137.0 \pm 15.0$  colonies per tree in 2020.



**Figure 2.** Mean woolly apple aphid colony length (cm) per week, orchard, and year. Vertical bars show standard error. \* = p <0.05. (**A**): Orchard 1, year 2017. (**B**): Orchard 1, year 2018. (**C**): Orchard 1, year 2019. (**D**): Orchard 2, year 2019. (**E**): Orchard 2, year 2020.



**Figure 3.** Mean number of woolly apple aphid colonies per tree, week, orchard, and year. Vertical bars show standard error. \* = p < 0.05. (**A**): Orchard 1, year 2017. (**B**): Orchard 1, year 2018. (**C**): Orchard 1, year 2019. (**D**): Orchard 2, year 2019. (**E**): Orchard 2, year 2020.

Regarding the effect of the earwig release on woolly apple aphid populations, in both orchards and in the first year, a release of 30 earwigs per tree did not cause a statistically significant change in the level of woolly apple infestation in either colony length (Figure 2A,D, Table 1) or the number of colonies per tree (Figure 3A,D and Table 2). In the second year, the woolly apple aphid colony length was statistically shorter in the release treatment compared to the control in both orchards (Figure 2B,E and Table 1). These results were also

Insects 2023, 14, 890 6 of 11

observed in the third year of release in Orchard 1 (Figure 2C and Table 1). However, in general, there were no statistically significant differences in the number of colonies per tree (Figure 3C and Table 2).

**Table 1.** Area under the line of woolly apple aphid colony length (mean  $\pm$  standard error).

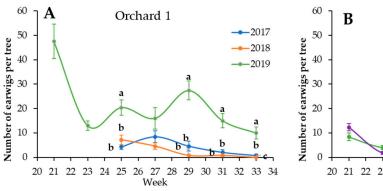
Orchard	Year	Control	Earwig Release	DF	F	р
Orchard 1	2017	$942.5 \pm 259.8$	$1091.2 \pm 115.6$	1,15	0.3211	0.5799
Orchard 1	2018	$381.8 \pm 52.6$	$231.7 \pm 41.5$	1,19	5.0138	0.0380
Orchard 1	2019	$276.2 \pm 36.7$	$52.9 \pm 15.3$	1,19	31.544	< 0.0001
Orchard 2	2019	$126.1 \pm 21.6$	$111.4 \pm 21.2$	1,18	0.2345	0.6344
Orchard 2	2020	$170.4\pm16.6$	$41.4\pm12.1$	1,18	40.4831	< 0.0001

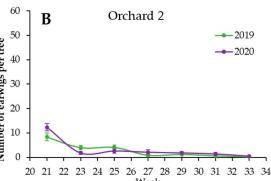
Significant differences between treatments are shown in bold.

**Table 2.** Area under the line of number of woolly apple aphid colonies per tree (mean  $\pm$  standard error).

Orchard	Year	Control	Earwig Release	DF	$F/\chi^2$	р
Orchard 1	2017	$1165.5 \pm 312.1$	$1285.2 \pm 294.8$	1,19	0.0777	0.7836
Orchard 1	2018	$4555.6 \pm 273.1$	$4122.3 \pm 119.6$	1,19	2.1124	0.1633
Orchard 1	2019	$14,515.2 \pm 1672.4$	$20,692.7 \pm 2924.9$	1	2.0629	0.1509
Orchard 2	2019	$21,261.3 \pm 1503.1$	$22,638 \pm 1797.6$	1,18	0.3365	0.5695
Orchard 2	2020	$7700 \pm 725$	$7736.1 \pm 648.3$	1,19	0.0014	0.9708

Concerning earwigs, the number of earwigs per shelter was lower than the number of earwigs released at the beginning of the trial in both orchards and in all the samplings performed during the first and second years of releases (Figure 4). Within orchards, the number of earwigs per shelter was not statistically different between the first and second years of releases. In contrast, in the third year, the number of earwigs per shelter in the first assessment (two weeks after release) exceeded the number of earwigs released (Figure 4A), and the number of earwigs per shelter was statistically higher than in the first and second years of releases.





**Figure 4.** Mean number of earwigs per shelter, week, and year within orchard. Vertical bars show standard error. Different letters indicate significant differences among years (p < 0.05). Absence of letter indicates no statistically significant differences among years. (**A**): Orchard 1. (**B**): Orchard 2.

No significant differences were found in the percentage of the colony parasitized by *A. mali* for most of the sampling dates (Table 3).

*Insects* **2023**, 14, 890 7 of 11

**Table 3.** Mean percentage of woolly apple aphid colony parasitized per week, orchard, and year (mean  $\pm$  standard error).

Orchard	Year	Week	Control	Earwig Release	DF	$F/\chi^2$	р
		23	$24.0 \pm 6.4$	$22.5 \pm 3.8$	1,19	0.0401	0.8436
		24	$23.0 \pm 8.5$	$28.0 \pm 7.9$	1,19	0.1856	0.6717
		25	$15.0\pm4.1$	$23.0 \pm 8.5$	1	0.1206	0.7283
		26	$35.5 \pm 8.7$	$62.0 \pm 8.0$	1,19	5.0230	0.0379
		27	$34.5 \pm 10.4$	$40.0 \pm 10.3$	1,19	0.1416	0.7111
	2017	28	$32 \pm 12.4$	$32.0 \pm 12.4$	1,19	0.0000	1.0000
		29	$30.6 \pm 8.4$	$33.0 \pm 11.0$	1,18	0.0302	0.8641
		30	$65.0 \pm 12.0$	$83.3 \pm 7.7$	1,14	1.8291	0.1993
		31	$78.3 \pm 5.3$	$84.3 \pm 5.1$	1,12	0.6611	0.4334
		32	$91.7 \pm 4.4$	$95.7 \pm 0.7$	1,12	0.9627	0.3476
		33	$98.0 \pm 1.2$	$96.7 \pm 1.1$	1,10	0.6890	0.4280
		23	$0.0 \pm 0.0$	$0.0 \pm 0.0$	-	-	-
		24	$9.5 \pm 6.8$	$11.7 \pm 5.9$	1,15	0.0478	0.8301
		25	$24.0 \pm 6.4$	$15.5 \pm 4.9$	1,19	1.1092	0.3062
		26	$21.5 \pm 6.7$	$7.5 \pm 3.8$	1,19	3.3189	3.3189
		27	$43.5 \pm 7.6$	$30.5 \pm 9.5$	1,19	1.1415	0.2995
Orchard 1	2018	28	$32.5 \pm 7.2$	$21.5 \pm 6.7$	1,19	1.2568	0.2770
Official of		30	$59.0 \pm 7.2$	$37.0 \pm 9.9$	1,19	2.8564	0.1083
		31	$70.5 \pm 9.4$	$77.0 \pm 8.5$	1,19	0.2644	0.6134
		32	$95.0 \pm 0.0$	$92.2 \pm 2.8$	1,17	1.1111	0.2918
		33	$95.0 \pm 0.0$ $95.0 \pm 0.0$	$92.2 \pm 2.8$ $91.9 \pm 3.1$	1	1.0000	0.2918
		19	$6.5 \pm 2.0$	$2.5 \pm 1.1$	1,19	3.0968	0.0954
		20	$23.5 \pm 5.1$	$2.3 \pm 1.1$ $28.6 \pm 9.3$			0.6140
					1,16	0.2653	
		21	$38.0 \pm 10.7$	$55.7 \pm 16.2$	1,16	0.9065	0.3561
		22	$13.9 \pm 4.1$	$17.5 \pm 14.2$	1,12	0.1084	0.7481
		23	$20.0 \pm 5.1$	$7.5 \pm 2.5$	1,10	1.2355	0.2951
		24	$13.5 \pm 5.0$	$51.3 \pm 48.8$	1	0.1886	0.6641
	2019	25	$15.5 \pm 4.2$	$28.3 \pm 16.4$	1,12	1.3109	0.2765
		26	$14.0 \pm 3.2$	$51.3 \pm 19.4$	1,13	8.7151	0.0121
		27	$54.0 \pm 11.5$	$47.5 \pm 4.8$	1	0.1849	0.6672
		28	$68.6 \pm 12.4$	$75.0 \pm 25.0$	1,8	0.0582	0.8163
		29	$66.0 \pm 14.7$	100.0	1,5	0.8920	0.3984
		30	$56.7 \pm 21.9$	50.0	1,3	0.0233	0.8928
		31	$100.0 \pm 0.0$	100.0	-	=	-
		19	$10.5\pm2.5$	$13.3 \pm 5.2$	1,18	0.2563	0.6192
		20	$28.0 \pm 4.6$	$28.3 \pm 7.9$	1,18	0.0014	0.9707
		21	$17.3 \pm 4.3$	$22.2 \pm 5.3$	1,18	0.5401	0.4724
		22	$25.5 \pm 5.3$	$19.3 \pm 4.8$	1,16	0.6730	0.4248
		23	$31.0 \pm 5.8$	$28.6 \pm 6.6$	1,16	0.0755	0.7873
		24	$49.0 \pm 4.3$	$30.6 \pm 8.3$	1	2.7056	0.1000
		25	$45.0 \pm 7.9$	$61.7 \pm 11.7$	1,15	1.4983	0.2411
Orchard 2	2019	26	$79.5 \pm 6.3$	$66.4 \pm 10.6$	1,16	1.2857	0.2746
Official 2	2017	27	$97.9 \pm 1.5$	$81.0 \pm 6.4$	1,11	9.0793	0.0130
		28	95.0	$98.8 \pm 1.3$	1,4	1.8000	0.2722
		29	-	100.0	-	-	-
		30	99.0	100.0	-	_	-
		31	$95.0 \pm 5.0$	$82.5 \pm 2.5$	1,3	5.0000	0.1548
		32				5.0000	0.1340
		32	95.0 30.0	$100.0 \pm 0.0 \\ 75.0 \pm 7.6$	1,3	8.6786	0.0985
		<i>J</i> 3	30.0	73.0 ± 7.0	1,3	0.0700	0.0763

Insects 2023, 14, 890 8 of 11

Table 3. Cont.

Orchard	Year	Week	Control	Earwig Release	DF	$F/\chi^2$	р
		20	$15.0 \pm 2.1$	$17.5 \pm 2.4$	1,19	0.6164	0.4426
		21	$29.0 \pm 5.5$	$100.0\pm0.0$	1	15.2226	< 0.0001
Orchard 2 2020		22	$42.5 \pm 5.5$	100.0	1,10	9.9728	0.0116
		23	$43.3 \pm 7.3$	$50.0 \pm 50.0$	1,1.04	0.0174	0.1319
		24	$45.6 \pm 6.3$	$37.5 \pm 22.5$	1,3.4833	0.1188	0.3447
	25	$35.0 \pm 7.0$	$52.5 \pm 19.3$	1,12	1.1698	0.3026	
	2020	26	$53.3 \pm 8.0$	$91.7 \pm 1.7$	1,11	7.1616	0.0232
		27	$69.4 \pm 6.8$	$85 \pm 12.6$	1,11	1.2744	0.2853
		28	$76.8 \pm 7.5$	$65.0 \pm 25.0$	1,9	0.3988	0.5453
		29	$87.5 \pm 5.3$	50.0	1,6	7.1962	0.0437
		30	$93.0 \pm 5.8$	100.0	1,5	0.2402	0.6497
		31	$95.0 \pm 0.0$	-	-	-	-
		32	100.0	-	-	-	-

Significant differences between treatments are shown in bold.

#### 4. Discussion

Our results show for the first time the effect of a release of earwigs conducted in spring and repeated in the following years on biological control of the woolly apple aphid and the timing needed to reduce pest abundance. In this regard, we demonstrated that earwig releases contribute to biological control of the woolly apple aphid and that this effect is not noticed in the first year of release but from the second onwards. Orpet et al. [35] performed a similar trial, but earwigs were released several times throughout spring and summer for only one year. This study reported that the reduction in woolly apple aphid abundance was achieved in the same year of releases. The difference in timing is probably due to a higher number of earwigs released per tree (between 47–230 vs. 30) and a much lower abundance of woolly apple aphid (maximum of an average of about 3 colonies per tree) compared to our orchards (21.2–357.7 colonies per tree). Therefore, we suggest that the difference between Orpet et al.'s [35] and our results could be due to the high difference in the ratio of earwigs released/woolly apple aphid colonies per tree: 15.6–76.6 vs. 0.1–1.4. In addition, it should be noticed that earwigs are omnivorous [32,33], so in the first year of releases, the effect of an increase in earwig population on woolly apple aphid abundance could be diluted by the lack of limitation of food resources (other aphids and soft body arthropods, lichens, fungi, etc.) present in the mature orchards.

In the conditions of the present study, the earwigs released in the first and second year probably caused an accumulative increase in the resident earwig population in the second and third years, respectively. Moreover, the unlimited food in the orchards could support these raised populations over the years. Earwigs mate during summer and lay eggs only once in summer and autumn (in the case of single-brood populations), or twice in summer–autumn and winter–early spring (in case of double-brood populations) [38,39]. So, we hypothesize that the effective boosting of earwig populations regarding biological control was due to combined action of the offspring of the earwigs released in the previous year with the earwigs released in the present year.

As we found that earwig release reduced the colony length in the second year, we expected to catch more earwigs than in the first one. However, the number of earwigs recorded was similar between those years and within orchards. This fact could be explained by the medium efficacy of cardboard shelters to accurately assess earwig populations. Shaw et al. [40] stated that cardboard shelters are more effective in young trees rather than adult trees because of the higher abundance of natural shelters in the older ones. In addition, Moerkens et al. [39] reported an increase in earwigs in shelters after the pear harvest because pears are clustered, providing natural refuges for earwigs. Therefore, we suggest that the increase in earwig population in the second year was not detected by the cardboard shelters, as the number of natural shelters in those mature orchards was high enough. In contrast, in the third year of release, we recorded more earwigs than in the previous

Insects 2023, 14, 890 9 of 11

years, probably due to the fact that the number of natural shelters were not enough to provide refuge to the accumulated population, and therefore, earwigs occupied the artificial shelters. Overall, we suggest that the number of earwigs per shelter is not an accurate method of determining the abundance of earwig populations. Therefore, a mathematical model for accurately predicting earwig populations should be developed. This model could be based on factors that are known to estimate or affect earwig populations: the output of one or a combination of different sampling methods (corrugated cardboard shelters, frass assessment [41], or video recording [42]); local factors, like ground cover management [41,43] or the abundance of hiding places [36,39]; landscape factors, such as adjacent habitats [44]; and other variables.

On the other hand, the fact that a reduction in the colony length was only recorded in the release treatment confirms the low rate of dispersal of earwigs, also reported by Moerkens et al. [37]. Therefore, the upscaling of earwig releases to manage the woolly apple aphid requires more research to find a balance between the number of points of release per orchard and its costs.

Even though earwig releases reduced the length of the colonies from the second year onwards, this reduction did not eliminate the woolly apple aphid colonies, and therefore, the releases did not diminish the number of colonies per tree. These results could be explained by the ratio of earwigs released/woolly apple aphid colonies per tree. If the number of earwigs released had been higher (>30 earwigs per tree), we could have found a greater reduction in the woolly apple aphid populations. Therefore, more research should be carried out to find a compromise between released earwig efficacy and feasibility. In addition, it is unknown whether a huge release of earwigs could cause an ecological imbalance and a promotion of intraspecific competition for food resources. In our study, we found that a release of 30 earwigs per tree and season is compatible with *A. mali* since the percentage of parasitized woolly apple aphids was similar between treatments in most of the years and orchards. Several authors reported the compatibility and even the complementarity of spontaneous populations of earwigs and *A. mali* [18,45] and also earwigs with other natural enemies, like Coccinellid larvae [42].

# 5. Conclusions

This study shows the positive impact of earwig releases on woolly apple aphid control over time in a warm apple-growing area in which the abundance of this pest is noticeable. A release of 30 earwigs per tree in spring reduced the length of the colonies, but this effect is only evident from the second year onwards. These results highlight the importance of considering time on augmentative biological control strategies. On the other hand, the effects of multiple releases throughout the season should be tested in the context of high populations of this pest to determine if biological control can be achieved in the first year of releases. More research should be performed to find an accurate model for estimating earwig populations in orchards that will allow the prediction of earwig predation on woolly apple aphid colonies and the optimal number of release points per orchard needed to manage this pest.

**Author Contributions:** Conceptualization, G.A., J.L. and N.R.-G.; methodology, G.A. and N.R.-G.; formal analysis, G.A., J.L. and A.P.-C.; investigation, G.A.; data curation, G.A.; writing—original draft preparation, G.A.; writing—review and editing, G.A., J.L., N.R.-G., J.A. and A.P.-C.; visualization, G.A. and J.A.; supervision, G.A.; project administration, G.A.; funding acquisition, G.A. and J.A. All authors have read and agreed to the published version of the manuscript.

**Funding:** This research was funded by the projects RTA201300039-C03-00 (INIA, Ministerio de Economía y Competitividad) and API-Tree (C-IPM) and by the CERCA Programme/Generalitat de Catalunya. During the writing of this manuscript, G.A. and J.A. were supported by the project PID2019-107030RB-C21, and A.P.-C. was financially supported by the PECT AgroBioFood b.Ponent.

**Data Availability Statement:** The data presented in this study are available on request from the corresponding author.

Insects **2023**, 14, 890 10 of 11

#### **Conflicts of Interest:** The authors declare no conflict of interest.

#### References

1. Cock, M.J.W.; van Lenteren, J.C.; Brodeur, J.; Barratt, B.I.P.; Bigler, F.; Bolckmans, K.; Cônsoli, F.L.; Haas, F.; Mason, P.G.; Parra, J.R.P. Do new Access and Benefit Sharing procedures under the Convention on Biological Diversity threaten the future of biological control? *BioControl* 2010, 55, 199–218. [CrossRef]

- 2. Brodeur, J.; Abram, P.K.; Heimpel, G.E.; Messing, R.H. Trends in biological control: Public interest, international networking and research direction. *BioControl* **2018**, *63*, 11–26. [CrossRef]
- 3. van Lenteren, J.C.; Bolckmans, K.; Köhl, J.; Ravensberg, W.J.; Urbaneja, A. Biological control using invertebrates and microorganisms: Plenty of new opportunities. *BioControl* **2018**, *63*, 39–59. [CrossRef]
- Eilenberg, J.; Hajek, A.; Lomer, C. Suggestions for unifying the terminology in biological control. *BioControl* 2001, 46, 387–400.
  [CrossRef]
- 5. Lavandero, B.; Ortiz-Martínez, S.; Peñalver-Cruz, A.; Zepeda-Paulo, F. Bases Ecológicas del Control Biológico Derivadas del Control Natural: Factores de Importancia Para el Manejo de Plagas. In *Bases Ecológicas Para el Manejo de Plagas*; Estay, S.A., Ed.; Ediciones Universidad Católica de Chile: Santiago, Chile, 2021; p. 263.
- 6. Heimpel, G.; Mills, N. Biological Control: Ecology and Applications; Cambridge University Press: Cambridge, UK, 2017; p. 380.
- 7. Bostanian, N.J.; Goulet, H.; O'Hara, J.; Masner, L.; Racette, G. Towards Insecticide Free Apple Orchards: Flowering Plants to Attract Beneficial Arthropods. *Biocontrol Sci. Technol.* **2004**, *14*, 25–37. [CrossRef]
- 8. Cahenzli, F.; Sigsgaard, L.; Daniel, C.; Herz, A.; Jamar, L.; Kelderer, M.; Jacobsen, S.K.; Kruczynska, D.; Matray, S.; Porcel, M.; et al. Perennial flower strips for pest control in organic apple orchards—A pan-European study. *Agric. Ecosyst. Environ.* **2019**, 278, 43–53. [CrossRef]
- 9. Herz, A.; Cahenzli, F.; Penvern, S.; Pfiffner, L.; Tasin, M.; Sigsgaard, L. Managing Floral Resources in Apple Orchards for Pest Control: Ideas, Experiences and Future Directions. *Insects* **2019**, *10*, 247. [CrossRef]
- 10. Dedryver, C.-A.; Le Ralec, A.; Fabre, F. The conflicting relationships between aphids and men: A review of aphid damage and control strategies. *Comptes Rendus Biol.* **2010**, 333, 539–553. [CrossRef]
- 11. Penvern, S.; Bellon, S.; Fauriel, J.; Sauphanor, B. Peach orchard protection strategies and aphid communities: Towards an integrated agroecosystem approach. *Crop Prot.* **2010**, *29*, 1148–1156. [CrossRef]
- 12. Barbagallo, S.; Cocuzza, G.E.M.; Cravedi, P.; Komazaki, S. IPM Case Studies: Deciduous Fruit Tree Aphids. In *Aphids as Crop Pests*, 2nd ed.; VanEmden, H.F., Harrington, R., Eds.; CAB International: Wallingford, UK, 2017; pp. 632–642.
- 13. Andrews, K.B.; Powell, K.S. *Understanding the Fundamental Interactions between Woolly Apple Aphid and Pome Fruit*; Horticulture Australia Ltd.: Sydney, Australia, 2009; p. 65.
- 14. Short, B.D.; Bergh, J.C. Feeding and egg distribution studies of *Heringia calcarata* (Diptera: Syrphidae), a specialized predator of woolly apple aphid (Homoptera: Eriosomatidae) in Virginia apple orchards. *J. Econ. Entomol.* **2004**, 97, 813–819. [CrossRef]
- 15. Asante, S.K. Functional Responses of the European Earwig and Two Species of Coccinellids to Densities of *Eriosoma lanigerum* (Hausmann) (Hemiptera: Aphididae). *Aust. J. Entomol.* **1995**, 34, 105–109. [CrossRef]
- 16. Gontijo, L.M.; Cockfield, S.D.; Beers, E.H. Natural Enemies of Woolly Apple Aphid (Hemiptera: Aphididae) in Washington State. *Environ. Entomol.* **2012**, *41*, 1364–1371. [CrossRef] [PubMed]
- 17. Monteiro, L.B.; Souza, A.; Belli, E.L. Parasitism on *Eriosoma lanigerum* (Homoptera: Aphididae) by *Aphelinus mali* (Hymenoptera: Encyrtidae) on apple orchards, in Fraiburgo county, state of Santa Catarina, Brazil. *Rev. Bras. Frutic.* **2004**, *26*, 550–551. [CrossRef]
- 18. Quarrell, S.R.; Corkrey, R.; Allen, G.R. Predictive thresholds for forecasting the compatibility of *Forficula auricularia* and *Aphelinus mali* as biological control agents against woolly apple aphid in apple orchards. *Biocontrol* **2017**, *62*, 243–256. [CrossRef]
- 19. Mueller, T.F.; Blommers, L.H.M.; Mols, P.J.M. Earwig (*Forficula auricularia*) predation on the woolly apple aphid, *Eriosoma lanigerum*. *Entomol. Exp. Appl.* **1988**, 47, 145–152. [CrossRef]
- 20. Nicholas, A.H.; Spooner-Hart, R.N.; Vickers, R.A. Abundance and natural control of the woolly aphid *Eriosoma lanigerum* in an Australian apple orchard IPM program. *BioControl* **2005**, *50*, 271–291. [CrossRef]
- 21. Lordan, J.; Alegre, S.; Gatius, F.; Sarasúa, M.J.; Alins, G. Woolly apple aphid *Eriosoma lanigerum* Hausmann ecology and its relationship with climatic variables and natural enemies in Mediterranean areas. *Bull. Entomol. Res.* **2015**, *105*, 60–69. [CrossRef]
- Jauset, A.M.; Artigues, M.; Avilla, J.; Sarasúa, M.J. Preliminary study of Forficula sp. (Dermaptera: Forficulidae) as predator of Cacopsylla pyri (Homoptera: Psyllidae), under field conditions in Lleida (Spain). IOBC/WPRS Bull. 2005, 28, 125–128.
- 23. Logan, D.P.; Maher, B.J.; Rowe, C.A. Predation of diaspidid scale insects on kiwifruit vines by European earwigs, *Forficula auricularia*, and steel-blue ladybirds, Halmus chalybeus. *Biocontrol* **2017**, *62*, 469–479. [CrossRef]
- 24. Englert, C.; Herz, A. Acceptability of *Drosophila suzukii* as prey for common predators occurring in cherries and berries. *J. Appl. Entomol.* **2019**, 143, 387–396. [CrossRef]
- 25. Gabarra, R.; Riudavets, J.; Rodríguez, G.A.; Pujade-Villar, J.; Arnó, J. Prospects for the biological control of *Drosophila suzukii*. *Biocontrol* **2015**, *60*, 331–339. [CrossRef]
- 26. Weiss, M.J.; McDonald, G. European earwig, *Forficula auricularia* L. (Dermaptera: Forficulidae), as a predator of the redlegged earth mite, *Halotydeus destructor* (Tucker) (Acarina: Penthaleidae). *Aust. J. Entomol.* **1998**, *37*, 183–185. [CrossRef]
- 27. Carroll, D.P.; Hoyt, S.C. Augmentation of European earwigs (Dermaptera, Forficulidae) for biological control of apple aphid (Homoptera, Aphididae) in an apple orchard. *J. Econ. Entomol.* **1984**, 77, 738–740. [CrossRef]

Insects 2023, 14, 890 11 of 11

28. Piñol, J.; Espadaler, X.; Cañellas, N.; Pérez, N. Effects of the concurrent exclusion of ants and earwigs on aphid abundance in an organic citrus grove. *BioControl* **2009**, *54*, 515–527. [CrossRef]

- 29. Carroll, D.P.; Walker, J.T.S.; Hoyt, S.C. European earwigs (Dermaptera, Forficulidae) fail to control apple aphids on bearing apple-trees and woolly apple aphids (Homoptera, Aphididae) in apple rootstock stool beds. *J. Econ. Entomol.* 1985, 78, 972–974. [CrossRef]
- 30. Romeu-Dalmau, C.; Piñol, J.; Agustí, N. Detecting aphid predation by earwigs in organic citrus orchards using molecular markers. *Bull. Entomol. Res.* **2012**, *102*, 566–572. [CrossRef]
- 31. Dib, H.; Jamont, M.; Sauphanor, B.; Capowiez, Y. Predation potency and intraguild interactions between generalist (*Forficula auricularia*) and specialist (*Episyrphus balteatus*) predators of the rosy apple aphid (*Dysaphis plantaginea*). *Biol. Control* **2011**, *59*, 90–97. [CrossRef]
- 32. Kirstová, M.; Pyszko, P.; Kočárek, P. Factors influencing microhabitat selection and food preference of tree-dwelling earwigs (Dermaptera) in a temperate floodplain forest. *Bull. Entomol. Res.* **2019**, *109*, 54–61. [CrossRef]
- 33. Crumb, S.; Eide, P.; Bonn, A. The European Earwig. Tech. Bull. USA Dep. Agric. Wash. 1941, 766, 1–76.
- 34. Dib, H.; Jamont, M.; Sauphanor, B.; Capowiez, Y. The feasibility and efficacy of early-season releases of a generalist predator (Forficula auricularia L.) to control populations of the RAA (Dysaphis plantaginea Passerini) in Southeastern France. Bull. Entomol. Res. 2016, 106, 233–241. [CrossRef]
- 35. Orpet, R.J.; Goldberger, J.R.; Crowder, D.W.; Jones, V.P. Field evidence and grower perceptions on the roles of an omnivore, European earwig, in apple orchards. *Biol. Control* **2019**, *132*, 189–198. [CrossRef]
- 36. Lordan, J.; Alegre, S.; Moerkens, R.; Sarasúa, M.J.; Alins, G. Phenology and interspecific association of *Forficula auricularia* and *Forficula pubescens* in apple orchards. *Span. J. Agric. Res.* **2015**, *13*, e1003. [CrossRef]
- 37. Moerkens, R.; Leirs, H.; Peusens, G.; Gobin, B. Dispersal of single- and double-brood populations of the European earwig, *Forficula auricularia*: A mark-recapture experiment. *Entomol. Exp. Appl.* **2010**, 137, 19–27. [CrossRef]
- 38. Lamb, R.J.; Wellington, W.G. Life-history and population characteristics of European earwig, *Forficula auricularia* (Dermaptera: Forficulidae), at Vancouver, British-Columbia. *Can. Entomol.* **1975**, 107, 819–824. [CrossRef]
- 39. Moerkens, R.; Leirs, H.; Peusens, G.; Gobin, B. Are populations of European earwigs, *Forficula auricularia*, density dependent? *Entomol. Exp. Appl.* **2009**, 130, 198–206. [CrossRef]
- 40. Shaw, B.; Nagy, C.; Fountain, M.T. Organic Control Strategies for Use in IPM of Invertebrate Pests in Apple and Pear Orchards. *Insects* **2021**, *12*, 1106. [CrossRef]
- 41. Suckling, D.M.; Burnip, G.M.; Hackett, J.; Daly, J.C. Frass sampling and baiting indicate European earwig (*Forficula auricularia*) foraging in orchards. *J. Appl. Entomol.* **2006**, 130, 263–267. [CrossRef]
- 42. Orpet, R.J.; Crowder, D.W.; Jones, V.P. Woolly Apple Aphid Generalist Predator Feeding Behavior Assessed through Video Observation in an Apple Orchard. *J. Insect Behav.* **2019**, *32*, 153–163. [CrossRef]
- 43. Burnip, G.M.; Daly, M.J.; Hackett, J.K.; Suckling, D.M. European earwig phenology and effect of understorey management on population estimation. *N. Z. Plant Prot.* **2002**, *55*, 390–395. [CrossRef]
- 44. Happe, A.-K.; Roquer-Beni, L.; Bosch, J.; Alins, G.; Mody, K. Earwigs and woolly apple aphids in integrated and organic apple orchards: Responses of a generalist predator and a pest prey to local and landscape factors. *Agric. Ecosyst. Environ.* **2018**, 268, 44–51. [CrossRef]
- 45. Gontijo, L.M.; Beers, E.H.; Snyder, W.E. Complementary suppression of aphids by predators and parasitoids. *Biol. Control* **2015**, 90, 83–91. [CrossRef]

**Disclaimer/Publisher's Note:** The statements, opinions and data contained in all publications are solely those of the individual author(s) and contributor(s) and not of MDPI and/or the editor(s). MDPI and/or the editor(s) disclaim responsibility for any injury to people or property resulting from any ideas, methods, instructions or products referred to in the content.